

CHINA BUILDING MATERIAL MAGAZINE

# 中国建材通讯

• 2018 4 127 •






## 宋志平：我的改革心路

中国建材集团党委书记、董事长



**中国建材集团有限公司**  
China National Building Material Group Co.,Ltd.





# Contents

2018 4 127



1

4

5

6

7

8

9

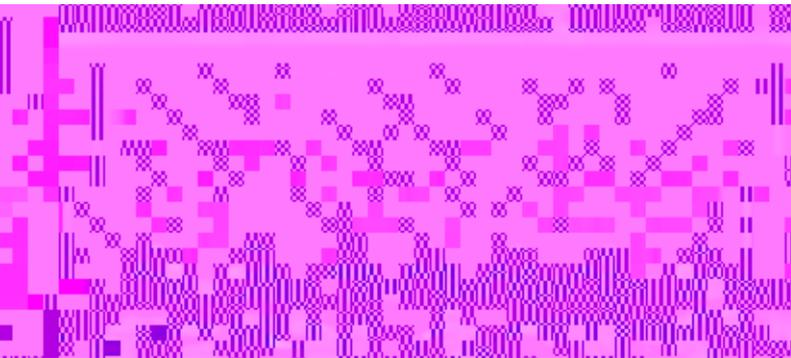
10

11

13

2017





26

44

31

46

10

35

" "

48

" "


38

" 1+N"

41

42

—





“ ”  
“ ”

GLOBBU—

^ r n r L 1 C  
“



# 2017

**208% 199%**



2018 “ ”

GDP 6.5%

2018

32.5

2017

2017

26%

2.89

18.2

145

570

17.5

199%

2017

32.2

2017

1276

8395

97

13%

208%

2322

1752

”

“

”

“

”

“

”

“

”

“

20

170

“

”

“

”

“

”



4 17

BIPV

w



4 10

500

“ ”

“

”

”

”

“

2017

21.8

234



“ ”

a

“

”

”



2018

“

“ ”  
6  
10

110



“ ”



3000

13

“ ”

“ ”

“ ”

“ ”

“ ”

8

“ ”

2018

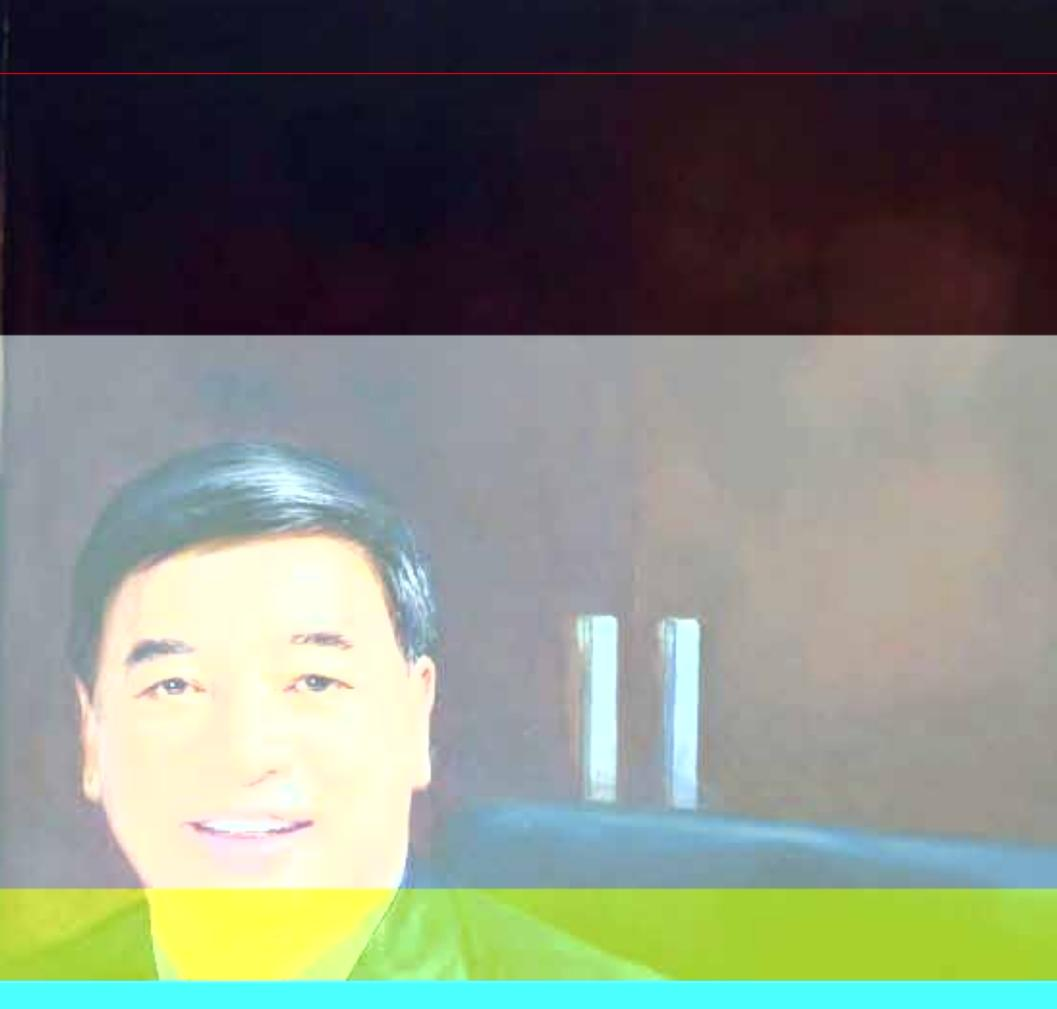
“ ”

“ ”


“ ”

2018 “

”



	40		
1979			
500	40		
			40
	2018	4	





1978

1978 12

1979 8

2017  
500

110

2018

23.4

70

15

15

20

3000

"

"

3

1978

40

1978 1979  
1000

300



1980

40

9

1980





30

60

60

8

a

" "

" "





10 1983

7

10

--

1980

.....

1985

2000

500

--



1983

24

" "

30

1992



1993

1300

2000

600 700

"

"

1993 1 16

6

1991

1992

"

"

OK

"

"

1992


1993



400  
4  
10  
6  
1994 " 93  
1978  
1993  
1997  
20



" "



12

5 400

1993

1300

2000

1000

1993

" "



" "

14000

260

1995

20

" "

" "

" "

--

10

10

1



2000

10

--

1993

280

6



10

BNBM

“

”



“

”

“

”

PDC

TOC

TOC 5S

1994

“

”



90

3

12

1993

500

“

”

“

”



9

“

”

---

“

”

“

”

“

”

“

”

“ ” “ ”



“ ”

“ ”

2014 11

2014 8

“ ”

“ ”

”

2017

4

2016 5

“ ”

” 2016

“ ”

12

“ ”

”

2014 7

9

“ ”

”

9 25


“ ”






500

TFT





!



“ ”



“ ”

“ ”

2018 1

“

” 2017

“ ”

1500 2300

6

3

“

”





2017

40

10

2017

"

"


/

c

2017

54

333



ISO  
GB/T 34336- 2017

GB/T 35608-

2017

ISO/TC163/SC3/WG12  
ISO 20310  
ISO/TC163

GB/T34336-

2017  
GB/T 35608- 2017



//

//

40

25  
25  
25  
26.42%  
26.82%  
28.64%  
19.77%  
25.62%  
11.11%  
25



29                      168  
141                      "                      "  
2013                      "                      "  
"                      "

2014  
2015 "                      "                      "  
"

2012    37                      2018



" 2025"

" " " " " "

ERP OA  
MES

.....

" " "

" "



“ ”

“ ”

“ 1+N ”

“ ”



“ ”

“ ”

“ ”

N

“ ”

“ ”

“ ”

“ ”


“ ” “ ” “ ”

“ ” “ ”

“ ”

“ ”

“ ”





16

N

" " 333 "

" "

"

"

" "

" 1+N "

40

G12

11

8

4

80

"

"

1 "

" 1 "

" 1 "

" 10 "

" " " "

80

50

"

10

3 3

3 2016

252 181

5 13

11 9

68

87%

59

57%

ISO

ISO/163

39

142

1

3 11

" 1+N "

" "



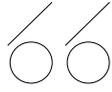
250






— —

2010	10			2017		
		ERP				
ERP						
					178,991	
					142,944	80%
2016	6					
2016	9					
2016	10					
2016	10					
2017	9					
		2017			ITIL Foundation	solidworks



“


”



“ ”

“ ”

30  
40  
20  
— —



ITO



ITO 63 /  
1300 /

80%

ITO  
88%

AR  
ITO

ITO

ITO  
97%

TFT

TFT-LCD

"

"

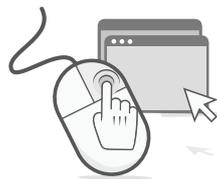
"

"

2.5D 3D

20

TN STN



01

ϕ Cύλ[± €T±^ý î¶

4 11

2017 " "

4 17

5000





# 世界

# 读书




2016



2017



2007



2017

